
Introduction To Java Programming

You will study the process of creating Java programs and constructs for input, output, branching, looping, working with arrays as well some of the history behind Java's development.

James Tam

Java: History

•Computers of the past



Java: History (2)

•The invention of the microprocessor revolutionized computers



Intel microprocessor



Commodore Pet microcomputer

James Tan

Java: History (3)

•It was believed that the logical next step for microprocessors was to have them run intelligent consumer electronics



Java History (4)

•Sun Microsystems funded an internal research project "Green" to investigate this opportunity.

- Result: A programming language called "Oak"



Blatant advertisement: James Gosling was a graduate of the U of C Computer Science program.

Wav file from "The Simpsons" $\ensuremath{\text{\odot}}$ Fox, Image from the website of Sun Microsystems

James Tar

Java History (5)

- Problem: There was already a programming language called Oak.
- The "Green" team met at a local coffee shop to come up with another name...
 - •Java!





Java: History (6)


- •The concept of intelligent devices didn't catch on.
- •Project Green and work on the Java language was nearly canceled.



Iomas Ton

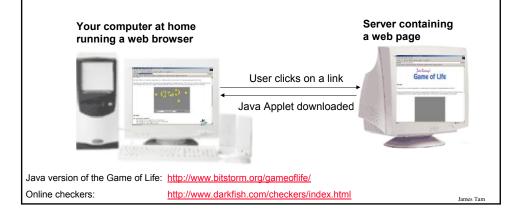
Java: History (7)

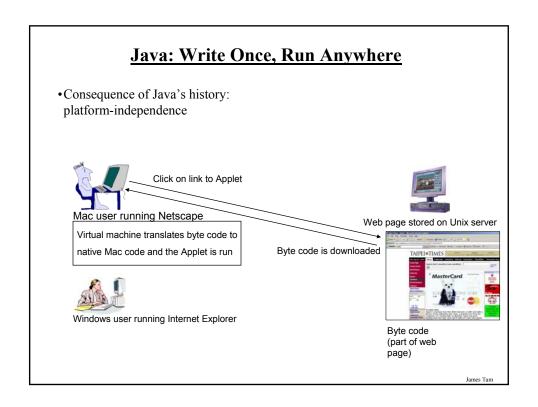
- •The popularity of the Internet resulted in Sun's re-focusing of Java on computers.
- •Prior to the advent of Java, web pages allowed you to download only text and images.



Java: History (8)

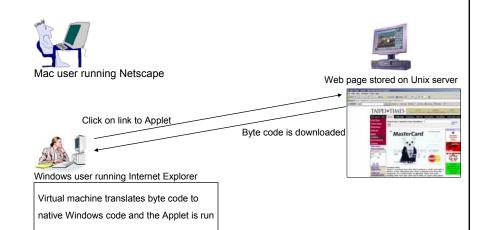
- •Java enabled web browsers allowed for the downloading of programs (Applets).
- •Java is still used in this context today:
 - Facebook (older version)







• Consequence of Java's history: platform-independent



Java: Write Once, Run Anywhere (2)

•But Java can also create standard (non-web based) programs



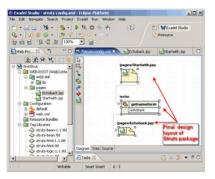


Dungeon Master (Java version)

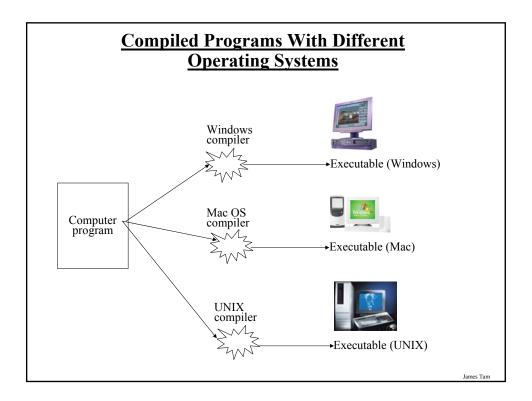
http://www.cs.pitt.edu/~alandale/dmjava/

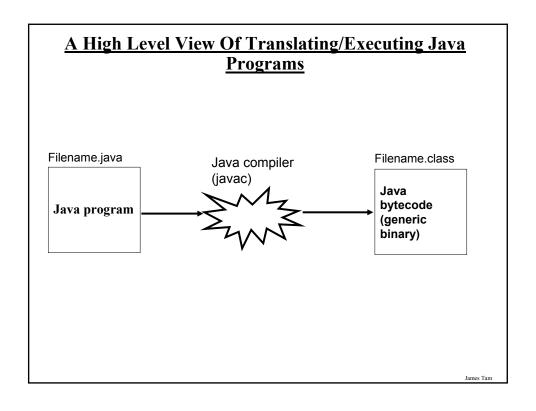
Java: Write Once, Run Anywhere (3)

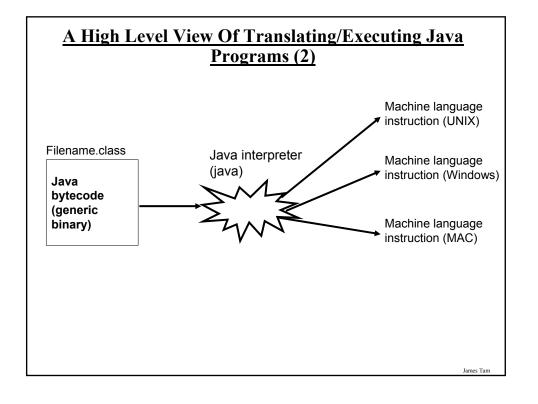
- •Java has been used by large and reputable companies to create serious stand-alone applications.
- •Example:
 - Eclipse¹: started as a programming environment created by IBM for developing Java programs. The program Eclipse was itself written in Java.



1 For more information: http://www.eclipse.org/downloads/







Which Java?

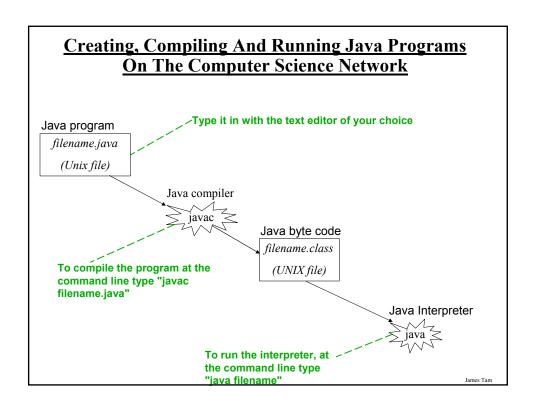
- •Java 6 JDK (Java Development Kit), Standard Edition includes:
 - JDK (Java development kit) for developing Java software (creating Java programs.
 - JRE (Java Runtime environment) only good for running pre-created Java programs.
 - •Java Plug-in a special version of the JRE designed to run through web browsers.

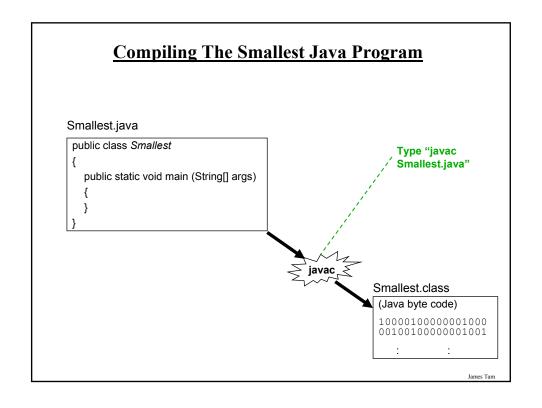
http://java.sun.com/javase/downloads/index.jsp

James Tan

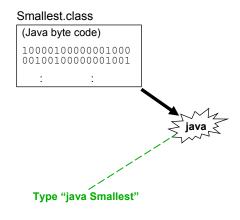
Smallest Compilable And Executable Java Program

```
The name of the online example is: Smallest.java public class Smallest
{
    public static void main (String[] args)
    {
    }
}
```









Iomas Ton

Running The Java Compiler At Home

- •After installing Java you will need to indicate to the operating system where the java compiler has been installed ('setting the path').
- •For details of how to set your path variable for your particular operating system try the Sun or Java website.
- •Example of how to set the path in Windows (see step 5 in the link below):
 - http://java.sun.com/j2se/1.4.2/install-windows.html

Documentation / Comments

Java

- Multi-line documentation
 - /* Start of documentation
 - */ End of documentation
- Documentation for a single line //Everything until the end of the line is a comment

Iomas Ton

Review: What Should You Document

- •What does the program as a while do e.g., tax program.
- •What are the specific features of the program e.g., it calculates personal or small business tax.
- •What are it's limitations e.g., it only follows Canadian tax laws and cannot be used in the US. In Canada it doesn't calculate taxes for organizations with yearly gross earnings over \$1 billion.
- •What is the version of the program
 - If you don't use numbers for the different versions of your program then consider using dates (tie versions with program features).

Java Output

•Format:

System.out.println(<string or variable name one> + <string or variable name two>..);

•Examples (Assumes a variable called 'num' has been declared.):

System.out.println("Good-night gracie!");

System.out.print(num);

System.out.println("num=" +num);

Iomos Ton

Output: Some Escape Sequences For Formatting

Escape sequence	Description
\t	Horizontal tab
\r	Carriage return
\n	New line
\"	Double quote
\\	Backslash

Declaring Variables

•Format:

- It's the same structure that's used with 'C' variables.

Iomos Ton

Some Built-In Types Of Variables In Java

Туре	Description
byte	8 bit signed integer
short	16 but signed integer
int	32 bit signed integer
long	64 bit signed integer
float	32 bit signed real number
double	64 bit signed real number
char	16 bit Unicode character
boolean	1 bit true or false value
String	A sequence of characters between double quotes ("")

Location Of Variable Declarations

Iomas Ton

Java Constants

Format:

final <constant type> <CONSTANT NAME> = <value>;

Example:

final int SIZE = 100;

Location Of Constant Declarations

James Tan

Variable Naming Conventions In Java

- Compiler requirements
 - Can't be a keyword nor can the names of the special constants: true, false or null be used
 - Can be any combination of letters, numbers, underscore or dollar sign (first character must be a letter or underscore)
- Common stylistic conventions
 - The name should describe the purpose of the variable
 - Avoid using the dollar sign
 - With single word variable names, all characters are lower case
 e.g., double grades;
 - Multiple words are separated by capitalizing the first letter of each word except for the first word
 - •e.g., String firstName = "James";

Java Keywords

abstract	boolean	break	byte	case	catch	char
class	const	continue	default	do	double	else
extends	final	finally	float	for	goto	if
implements	import	instanceof	int	interface	long	native
new	package	private	protected	public	return	short
static	super	switch	synchronized	this	throw	throws
transient	try	void	volatile	while		

James Tam

Common Java Operators / Operator Precedence

Precedence level	Operator	Description	Associativity
1	expression++	Post-increment	Right to left
	expression	Post-decrement	
2	++expression	Pre-increment	Right to left
	expression	Pre-decrement	
	+	Unary plus	
	-	Unary minus	
	!	Logical negation	
	~	Bitwise complement	
	(type)	Cast	

James Tan

Common Java Operators / Operator Precedence

Precedence level	Operator	Description	Associativity
3	*	Multiplication	Left to right
	/	Division	
	%	Remainder/modulus	
4	+	Addition or String concatenation	Left to right
	-	Subtraction	
5	<<	Left bitwise shift	Left to right
	>>	Right bitwise shift	

James Tam

Common Java Operators / Operator Precedence

Precedence level	Operator	Description	Associativity
6	<	Less than	Left to right
	<=	Less than, equal to	
	>	Greater than	
	>=	Greater than, equal to	
7	==	Equal to	Left to right
	!=	Not equal to	
8	&	Bitwise AND	Left to right
9	^	Bitwise exclusive OR	Left to right

Common Java Operators / Operator Precedence

Precedence level	Operator	Description	Associativity
10		Bitwise OR	Left to right
11	&&	Logical AND	Left to right
12		Logical OR	Left to right

James Tam

Common Java Operators / Operator Precedence

Precedence level	Operator	Description	Associativity
13	=	Assignment	Right to left
	+=	Add, assignment	
	_=	Subtract, assignment	
	*=	Multiply, assignment	
	/=	Division, assignment	
	%=	Remainder, assignment	
	&=	Bitwise AND, assignment	
	^=	Bitwise XOR, assignment	
	=	Bitwise OR, assignment	
	<<=	Left shift, assignment	
	>>=	Right shift, assignment	

Post/Pre Operators

```
The name of the online example is: Order1.java
public class Order1
{
    public static void main (String [] args)
    {
        int num = 5;
        System.out.println(num);
        num++;
        System.out.println(num);
        ++num;
        System.out.println(num);
        System.out.println(num);
        System.out.println(num++);
        System.out.println(num++);
    }
}
```

Iomos Ton

Post/Pre Operators (2)

The name of the online example is: Order2.java

```
public class Order2
{
    public static void main (String [] args)
    {
        int num1;
        int num2;
        num1 = 5;
        num2 = ++num1 * num1++;
        System.out.println("num1=" + num1);
        System.out.println("num2=" + num2);
    }
}
```

Getting Text Input

•You can use the pre-written methods (functions) in the Scanner class.

•General structure:

```
import java.util.Scanner;

main (String [] args)
{
    Scanner < name of scanner> = new Scanner (System.in);
    <variable> = < name of scanner> . < method> ();
}
```

James Tan

Getting Text Input (2)

•Example: The name of the online example is MyInput.java import java.util.Scanner;

```
public class MyInput
{
   public static void main (String [] args)
   {
      String str1;
      int num1;
      char ch;
      Scanner in = new Scanner (System.in);
      System.out.print ("Type in an integer: ");
      num1 = in.nextInt ();
      System.out.print ("Type in a line: ");
      in.nextLine ();
      str1 = in.nextLine ();
      System.out.println ("num1:" +num1 +"\t str1:" + str1);
   }
}
```

James Tan

<u>Useful Methods Of Class Scanner¹</u>

- •nextInt ()
- •nextLong()
- •nextFloat ()
- •nextDouble ()
- •nextLine ()

1 Online documentation: http://java.sun.com/javase/6/docs/api/

James Tam

Decision Making In Java

- •Java decision making constructs
 - -if
 - if, else
 - if, else-if
 - -switch

James Tan

Decision Making: Logical Operators

Logical Operation	C	Java
AND	&&	&&
OR		
NOT	!	!

James Tam

Decision Making: If

Format:

```
if (Boolean Expression)
Body
```

Example:

Decision Making: If, Else

Format:

```
if (Boolean expression)

Body of if
else

Body of else
```

Example:

```
if (x < 0)
    System.out.println("X is negative");
else
    System.out.println("X is non-negative");</pre>
```

James Tan

If, Else-If

Format:

```
if (Boolean expression)

Body of if

else if (Boolean expression)

Body of first else-if

: : :

else if (Boolean expression)

Body of last else-if

else

Body of else
```

<u>If, Else-If (2)</u>

Example: if (gpa == 4) { System.out.println("A"); } else if (gpa == 3) { System.out.println("B"); } else if (gpa == 2) { System.out.println("C"); } }

James Tan

If, Else-If (2)

Alternative To Multiple Else-If's: Switch (2)

Format (character-based switch):

```
switch (character variable name)
{
    case '<character value>':
        Body
        break;

    case '<character value>':
        Body
        break;
        :
        default:
        Body
}
```

1 The type of variablein the brackets can be a byte, char, short, int or long

James Tan

Alternative To Multiple Else-If's: Switch (2)

Format (integer based switch):

```
switch (integer variable name)
{
    case <integer value>:
        Body
        break;

    case <integer value>:
        Body
        break;
        :
        default:
        Body
}
```

1 The type of variablein the brackets can be a byte, char, short, int or long

James Tan

Loops

Java Pre-test loops

- For
- While

Format:

Java Post-test loop

• Do-while

James Tan

While Loops

```
while (Expression)
    Body

Example:
    int i = 1;
    while (i <= 1000000)
    {
        System.out.println("How much do I love thee?");
        System.out.println("Let me count the ways: ", + i);
        i = i + 1;
    }
}</pre>
```

For Loops

Format:

Format:

```
for (initialization; Boolean expression; update control)
Body

Example:
for (i = 1; i <= 1000000; i++)
{
    System.out.println("How much do I love thee?");
    System.out.println("Let me count the ways: " + i);
}
```

Iomas Ton

Do-While Loops

do Body while (Boolean expression); Example: char ch = 'A'; do { System.out.println(ch); ch++; } while (ch <= 'K');

James Tar

Many Pre-Created Classes Have Been Created

- •Rule of thumb: Before writing new program code to implement the features of your program you should check to see if a class has already been written that has methods that already implement those features.
- •The Java API is Sun Microsystems's collection of pre-built Java classes:
 - http://java.sun.com/javase/6/docs/api/

James Tan

After This Section You Should Now Know

- •How Java was developed and the impact of it's roots on the language
- •The basic structure required in creating a simple Java program as well as how to compile and run programs
- •How to document a Java program
- •How to perform text based input and output in Java
- •The declaration of constants and variables
- •What are the common Java operators and how they work
- •The structure and syntax of decision making and looping constructs
- •How to declare and manipulate arrays