### Recursion

You will learn the definition of recursion as well as seeing how simple recursive programs work

#### What Is Recursion?

"the determination of a succession of elements by operation on one or more preceding elements according to a rule or formula involving a finite number of steps" (Merriam-Webster online)

### What This Really Means

Breaking a problem down into a series of steps. The final step is reached when some basic condition is satisfied.

The solution for each step is used to solve the previous step. The solution for all the steps together form the solution to the whole problem.

#### **Definition Of Philosophy**

"...state of mind of the wise man; practical wisdom..." <sup>1</sup>
See Metaphysics

1 The New Webster Encyclopedic Dictionary of the English Language

(The "Tam" translation)

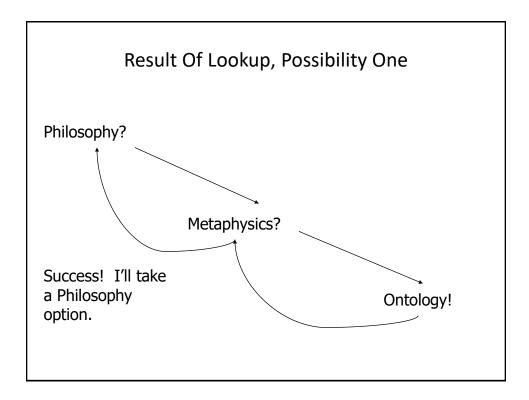
### Metaphysics

"...know the ultimate grounds of being or what it is that really exists, embracing both psychology and ontology." <sup>2</sup>

2 The New Webster Encyclopedic Dictionary of the English Language

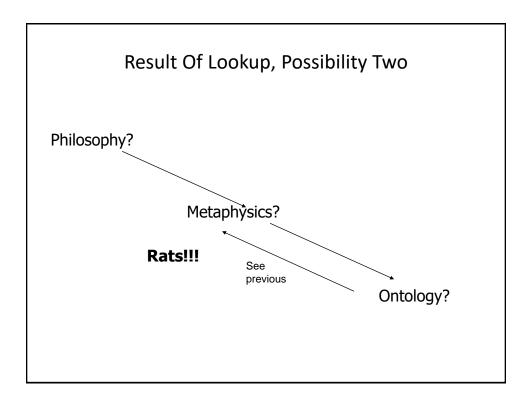
# Result Of Lookup , Possibility One: Success

• I know what Ontology means!



# Result Of Lookup, Possibility Two: Failure

• Lookup 'loops' back.



### Ontology

"...equivalent to metaphysics."3

3 The New Webster Encyclopedic Dictionary of the English Language

Wav file from "The Simpsons"

# Result Of Lookup, Possibility Three: Failure

 You've looked up everything and still don't know the definition!

### Looking Up A Word

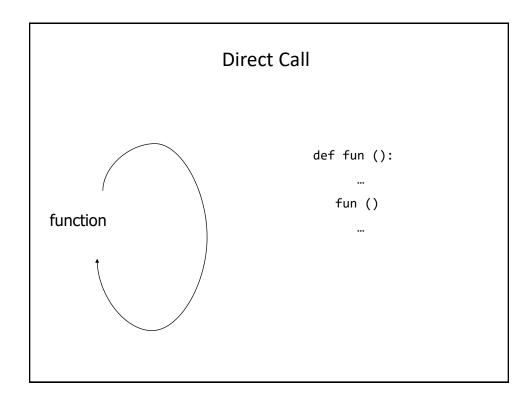
if (you completely understand a definition) then return to previous definition (using the definition that's understood)

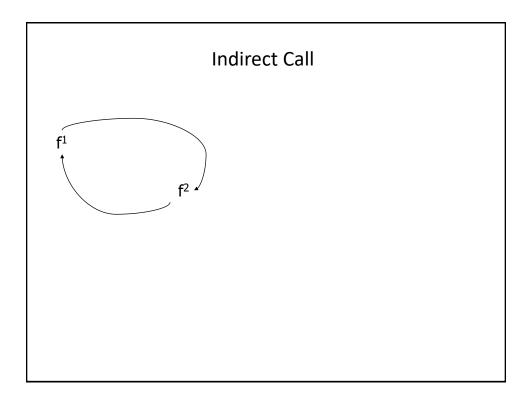
else

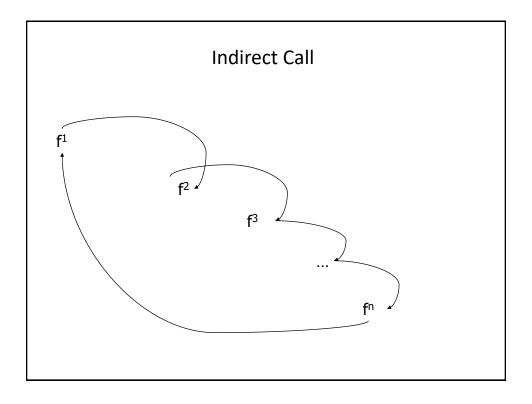
lookup (unknown word(s))

# **Recursion In Programming**

"A programming technique whereby a function calls itself either directly or indirectly."







# Indirect Call (2)

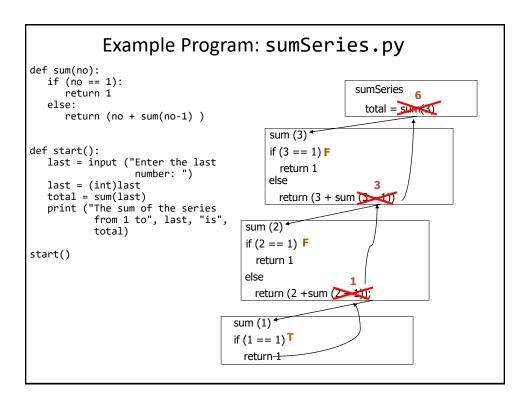
Name of the example program: recursive.1py

```
def fun1():
    fun2()

def fun2():
    fun1()
```

# Requirements For Sensible Recursion

- 1) Base case
- 2) Progress is made (towards the base case)



#### When To Use Recursion

- When a problem can be divided into steps.
- The result of one step can be used in a previous step.
- There is a scenario when you can stop sub-dividing the problem into steps (step = recursive call) and return to a previous step.
  - Algorithm goes back to previous step with a partial solution to the problem (back tracking)
- All of the results together solve the problem.

#### When To Consider Alternatives To Recursion

- · When a loop will solve the problem just as well
- Types of recursion (for both types a return statement is excepted)
  - Tail recursion
    - The last statement in the function is another recursive call to that function This form of recursion can easily be replaced with a loop.
  - Non-tail recursion
    - The last statement in the recursive function is not a recursive call.
    - This form of recursion is very difficult (read: impossible) to replace with a loop.

#### **Example: Tail Recursion**

- Tail recursion: A recursive call is the last statement in the recursive function.
- Name of the example program: tail.py

```
def tail(no):
    if (no <= 3):
        print (no)
        tail(no+1)
    return()

tail(1)</pre>
```

### **Example: Non-Tail Recursion**

- Non-Tail recursion: A statement which is not a recursive call to the function comprises the last statement in the recursive function.
- Name of the example program: nonTail.py

```
def nonTail(no):s
   if (no < 3):
       nonTail(no+1)
  print(no)
  return()

nonTail(1)</pre>
```

#### **Error Handling Example Using Recursion**

• Name of the example program: errorHandling.py

James Tam

### Error Handling Example Using Recursion (2)

- Iterative/looping solution (day must be between 1 - 31)

```
def promptDay():
    day = int(input("Enter day of birth (1-31): "))
    if ((day < 1) or (day > 31)):
        day = promptDay()
    return(day)
...
day = promptDay()
```

James Tam

#### **Drawbacks Of Recursion**

Function calls can be costly

- Uses up memory
- Uses up time

### **Benefits Of Using Recursion**

- Simpler solution that's more elegant (for some problems)
- Easier to visualize solutions (for some people and certain classes of problems – typically require either: non-tail recursion to be implemented or some form of "backtracking")

## Common Pitfalls When Using Recursion

- These three pitfalls can result in a runtime error
  - No base case
  - No progress towards the base case
  - Using up too many resources (e.g., variable declarations) for each function call

#### No Base Case

```
def sum(no):
    return(no + sum (no - 1))
```

#### No Base Case

```
def sum (no):
    return (no + sum (no - 1))
When does it stop???
```

#### No Progress Towards The Base Case

```
def sum (no):
    if (no == 1):
        return 1
    else:
        return (no + sum (no))
```

#### No Progress Towards The Base Case

```
def sum (no):
    if (no == 1):
        return 1
    else:
        return (no + sum (no))
The recursive case
doesn't make any
progress towards the
base (stopping) case
```

### Using Up Too Many Resources

• Name of the example program: recursiveBloat.py

```
def fun(no):
    print(no)
    aList = []
    for i in range (0, 10000000, 1):
        aList.append("*")
    no = no + 1
    fun(no)
```

# **Undergraduate Student Definition Of Recursion**

Word: re-cur-sion

Pronunciation: ri-'k&r-zh&n

Definition: See recursion

Wav file courteously of "James Tam"

### **Recursion: Job Interview Question**

 http://www.businessinsider.com/apple-interview-questions-2011-5#write-a-function-that-calculates-a-numbers-factorialusing-recursion-9

#### You Should Now Know

- What is a recursive computer program
- How to write and trace simple recursive programs
- What are the requirements for recursion/What are the common pitfalls of recursion